# TOCON\_S<sub>1</sub>3



Broadband Si based UV photodetector with integrated amplifier

1/4

# **GENERAL FEATURES**



### Properties of the TOCON\_Si3

- Broadband Si based UV photodetector in TO5 housing with diffusor
- o... 5 V voltage output
- peak wavelength at 626 nm
- max. radiation (saturation limit) at peak is 1,8 μW/cm², minimum radiation (resolution limit) is 180 pW/cm²
- Applications: UV radiation detection, occupational safety

#### What is a TOCON?

A TOCON is a 5 Volt powered photodetector with integrated amplifier converting visible light radiation into a o...5V voltage output. The  $V_{out}$  pin of the TOCON can be directly connected to a controller, a voltmeter or any other data analyzing device with voltage input. Highly modern electronic components and a hermetically sealed metal housing with glass window eliminates noise caused by parasitic resistance paths inside the package or EMI. A TOCON is a perfect solution for each industrial light sensing application starting from stray light detection at pW/cm² level up to sun light measurements at W/cm² level. This thirteen orders of magnitude range is covered by ten different TOCONs that differ by their sensitivity. The TOCONs are produced as broadband sensors or with filters for selective measurement.

### **NOMENCLATURE**

TOCON_	ABC, A, B, C, blue, GaP or Si	1 10
	Spectral response	Irradiance limits ( $V_{supply}=5V$ , $\lambda=\lambda_{peak}$ )
	ABC = broadband $\lambda_{\text{max}} = 290 \text{ nm}$ $\lambda_{\text{S10\%}} = 227 \text{ nm} \dots 360 \text{ nm}$	1 = 1,8 pW/cm <sup>2</sup> 18 nW/cm <sup>2</sup>
	<b>A = UVA</b> $\lambda_{max} = 331 \text{ nm}  \lambda_{S10\%} = 309 \text{ nm} \dots 367 \text{ nm}$	2 = 18 pW/cm <sup>2</sup> 180 nW/cm <sup>2</sup> 3 = 180 pW/cm <sup>2</sup> 1,8 µW/cm <sup>2</sup>
	<b>B = UVB</b> $\lambda_{\text{max}} = 280 \text{ nm}  \lambda_{\text{S10\%}} = 243 \text{ nm} \dots 303 \text{ nm}$	<b>4</b> = 1,8 nW/cm <sup>2</sup> 18 μW/cm <sup>2</sup>
	<b>C = UVC</b> $\lambda_{\text{max}} = 275 \text{ nm}  \lambda_{\text{S10\%}} = 225 \text{ nm} \dots 287 \text{ nm}$	5 = 18 nW/cm <sup>2</sup> 18ο μW/cm <sup>2</sup> 6 = 18ο nW/cm <sup>2</sup> 1,8 mW/cm <sup>2</sup>
	<b>Blue = blue light</b> $\lambda_{\text{max}} = 445 \text{ nm}  \lambda_{\text{S10\%}} = 390 \text{ nm} \dots 515 \text{ nm}$	7 = 1,8 μW/cm <sup>2</sup> 18 mW/cm <sup>2</sup>
	<b>GaP = UV + VIS</b> $\lambda_{\text{max}} = 445 \text{ nm}  \lambda_{\text{S10\%}} = 190 \text{ nm} \dots 570 \text{ nm}$	8 = 18 μW/cm <sup>2</sup> 180 mW/cm <sup>2</sup>
	<b>Si = VIS</b> $\lambda_{\text{max}} = 626 \text{ nm}  \lambda_{\text{S10\%}} = 290 \text{ nm} \dots 1010 \text{ nm}$	9 = 180 μW/cm <sup>2</sup> 1,8 W/cm <sup>2</sup> 10 = 1,8 mW/cm <sup>2</sup> 18 W/cm <sup>2</sup>
	E = UV-Index spectral response according to CIEo87	2 = 0 UVI 30 UVI



# TOCON\_S<sub>13</sub>



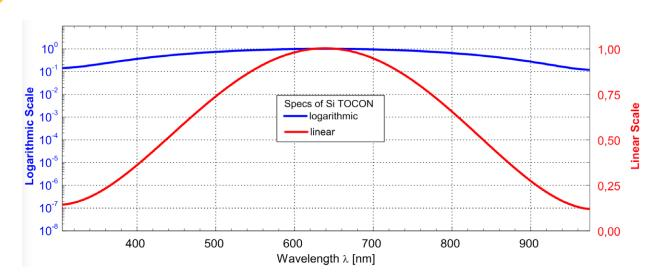
Broadband Si based UV photodetector with integrated amplifier

# **SPECIFICATIONS**

2/4

Parameter	Symbol	Value	Unit
Spectral Characteristics			
Typical Responsivity at Peak Wavelength	$S_{\text{max}}$	2,8E+06	V/W/cm²
Wavelength of max. Spectral Responsivity	$\lambda_{\text{max}}$	626	nm
Responsivity Range (S=0,1*S <sub>max</sub> )	-	290 1010	nm
General Characteristics (T=25°C, V <sub>supply</sub> =+5 V)			
Supply Voltage	$V_S$	2,5 5	V
Saturation Voltage	$V_{Sat}$	Vs - 5%	V
Dark Offset Voltage	$V_{\text{Offset}}$	700	μV
Temperature Coefficient at Peak	$T_c$	< -0,3	%/K
Current Consumption	1	150	μΑ
Bandwidth (-3 dB)	В	15	Hz
Risetime (10-90%)	$t_{rise}$	0,182	S
<b></b>			
Maximum Ratings	_		
Operating Temperature	$T_{opt}$	<b>−25 +85</b>	°C
Storage Temperature	$T_{stor}$	-40 +100	°C
Soldering Temperature (3s)	$T_{sold}$	300	°C

# NORMALIZED SPECTRAL RESPONSIVITY





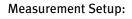
# TOCON\_S<sub>1</sub>3



Broadband Si based UV photodetector with integrated amplifier

# FIELD OF VIEW

3/4

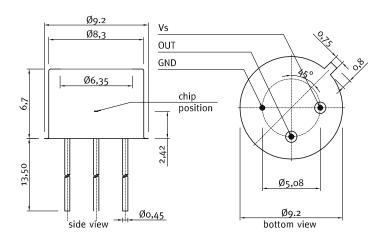


lamp aperture diameter: 10 mm distance lamp aperture to second aperture: 17 mm second aperture diameter: 10 mm

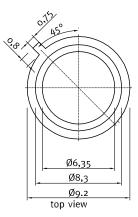
distance second aperture to detector: 93 mm

pivot level = top surface of the detector window

# **DRAWING**



angle in °





# TOCON\_S<sub>1</sub>3



Broadband Si based UV photodetector with integrated amplifier

### APPLICATION NOTE FOR TOCONS



The TOCONs need a supply voltage of  $V_{supply} = 2.5...5V_{DC}$  and can be directly connected to a controller or voltmeter. Please note that the theoretic maximum signal output is always a little less (approx. 5%) than the supply voltage. To learn more about perfect use of the TOCONs please refer to the TOCON FAQ list published at www.sglux.com.

**CAUTION!** Wrong wiring leads to destruction of the device.

For easy setup of the device please ask for a TOCON starter kit.



### Miniature steel housing with M12x1 thread for the TOCON series

- Optional feature for all TOCON detectors
- Robust stainless steel M12x1 thread body, length 32 mm
- Integrated sensor connector (Binder 4-Pin plug) with 2m connector cable
- Easy to mount and to connect



## Miniature PTFE housing with M12x1 thread for the TOCON series

- Optional feature for all TOCON detectors without concentrator lens
- Teflon (PTFE) M12x1 thread body, length 31 mm
- Wide field of view, dirt-repellant, water proof at wet side (IP 68)
- Integrated sensor connector (Binder 4-Pin plug) with 2m connector cable
- Easy to mount and connect, cleanable

ThePTFEhousingreducesthesignaloutputbyapprox.95%.PleaseconsiderthiswhileselectingtheTOCON'ssensitivityrange.



#### **Plastic probes**

- · Optional feature for all TOCON detectors
- probes in small plastic housings with a TOCON inside
- Customized housings available
- Easy to mount and to connect
- Integrated sensor connector (Binder 4-Pin plug)
- Cable available



#### Water pressure proof TOCON housing

- Optional feature for all TOCON detectors without concentrator lens
- G1/4" thread, 10 bar water pressure proof
- Customized housings available
- Easy to mount and to connect
- Integrated sensor connector (Binder 5-Pin plug)
- Cable available

